Technical Data Sheet



HYDRECC

a member of **DAIKIN** group

CK198 PENDANT CONTROL KIT

Electropneumatic Controls

The CK198 is used to control the functions of a side tipping system with up to 4 trailers.

The kits included solenoid valve bank is mounted on the chassis, with the provided loom connecting the valve bank to the 14 core 2m lead of the pendant in the cabin.

The pendant is furnished with large 2-step buttons that are programmable to suit varying applications. With the E-Stop button it complies with VSB6 Version 3.2 Section J4.

With only the pendant control located in the cabin, the tipping operations can be controlled from any convenient location.

Product Features

- E-Stop Button To comply with VSB6 Ver3.2 Sect J4.
- 2 Step Buttons Simple fast and slow lower function (tipping valve dependant).
- Versatile Can be used with 2 spool valve or single tipper and diverter valve.
- **Programmable** Swap between different function modes.
- Pre packaged system kit Everything provided for installation.
- Colour coded wiring Easy installation, therefore saves money.
- **Compact design** No unsightly "bolt on" inside a new cab.
- LED Status beside each button Easy to see operating function.





www.hydreco.com

Technical Data Sheet

Solenoid Direct Operated Poppet Valve - Normally Closed	
Operating Pressure	5-10 bar (72 to 145 psi)
Orifice	2.1mm
Power Consumption	8.7W (12V @ 0.73A - 24V @ 0.36A)
Protection Class	ІР6К9К
Connector	2 Terminal Tyco HDSCS
Operating Temperature	-40 to 85°C
	Air must be dry to avoid ice formation at
	temperatures below 2°C
Valve Body	PA glass filled
Internal Parts	Stainless Steel
Seals	HNBR

Pendant Controller

8 x 2-step	
10 (maximum)	
10A	
3A	
IP67	
-20 to 50°C	
160 x 76 x 37mm	
295g	
50000305	

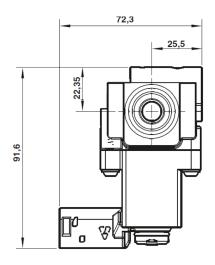
- 1 Inline port x 2 (use either inlet port +
- use blanking plug in other)
- 2 Outlet port
- 3 Exhaust port

ANSTEM CERTIFIC

DNV

ISO 9001

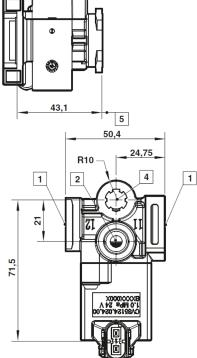
- 4 Mounting hole
- 5 Stacked option pitch dimension



CONTROL KIT DESIGNATION CODES

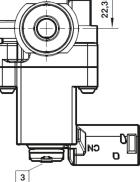
Pendant Series - Side Tipper

CK 198 A TA - 24 Identifier CK = Control Kit Kit Series 198 Trailers . A = Quad (4Tippers) B = Triple (3 Tippers) C = Double (2 Tippers) D = Single (1 Tipper) Truck Valve & Auxiliary Function Blank = No truck valve or auxiliary function TA = Truck valve & auxiliary function TB = Truck valve function only Voltage 12 24 Note: The valves are rated to a maximum air pressure of 10 Bar. It is necessary to install a pressure **HYDRECO** regulator on vehicles with a higher pressure. Operating at higher than 10 Bar will void the warranty.



HYDRECO





Doc: CK198-10/23





www.hydreco.com