


HDE3

PROPORTIONAL DIRECTIONAL VALVE

350 bar 40 l/min



TECHNICAL CATALOGUE

HYDRECO

INTRODUCTION

The HDE3 valves are proportional directional valves, direct operated, with porting pattern compliant to ISO 4401-03 standards.

These valves are designed to control the direction and oil flow rate based on the amount of current supplied to the solenoid.

In event of a loss in electrical power, the centreing springs will return the valve spool to the center position.

The valve solenoids can be driven by a variable current power supply or by use of external power amplifiers or el cards designed to maximize the valves performance.

A variety of manual overrides are also available.

FLUIDS

Use mineral oil-based hydraulic fluids HL or HM type, according to ISO 6743-4. For these fluids, use NBR seals.

For fluids HFDR type (phosphate esters) use FPM seals (code V). For the use of other kinds of fluid such as HFA, HFB, HFC, please consult our technical department.

Using fluids at temperatures higher than 80 $^{\circ}$ C (180 $^{\circ}$ F) causes the accelerated degradation of seals as well as the fluid physical and chemical properties.

From a safety standpoint, temperatures above 55 $^{\circ}\text{C}$ (130 $^{\circ}\text{F})$ are not recommended.

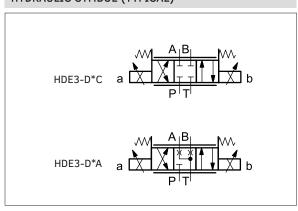
OPERATING PARAMETERS

MAXIMUM OPERATING	P - A - B ports	350 bar	5000 psi	
PRESSURE	T port	160 bar	1500 psi	
		1 l/min	0.26 gpm	
FLOW CAPACITY		4 l/min	1.06 gpm	
WITH Δp 10 BAR (145 PSI)		8 l/min	2.1 gpm	
		16 l/min	4.2 gpm	
		26 l/min	7.0 gpm	
MOUNTING SURFACE		ISO 4401-03-02-0-05 NFPA DO3		

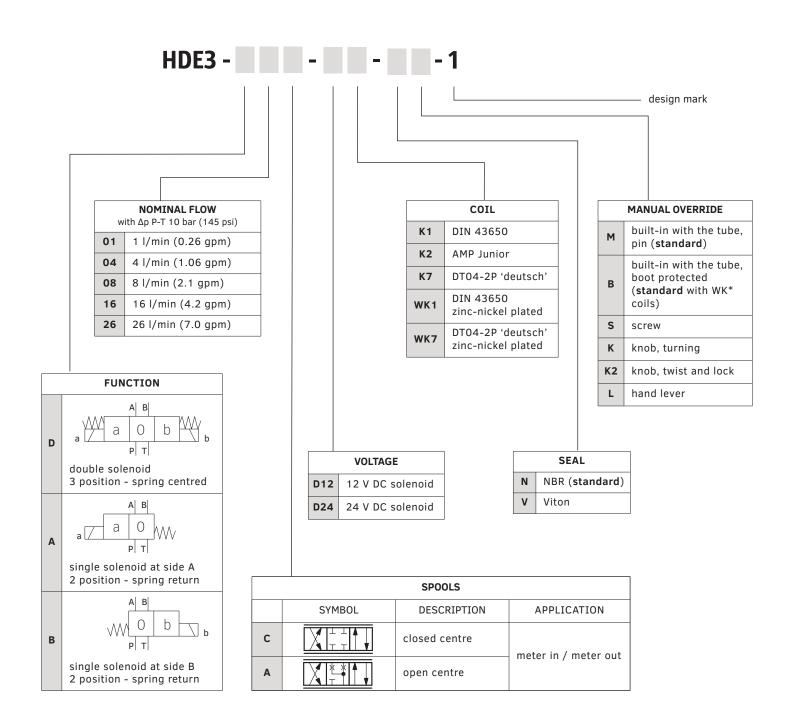
STEP	0 → 100%	50	ms	
RESPONSE	100 →0%	40 ms		
HYSTERESIS	% of Q max	< 6%		
REPEATABILITY	% of Q max	< ± 2%		
VOLTAGE		12V DC 24V DC		
COIL CONNECTION		DIN 43650	DT04-2P	
PROTECTION	according IEC 60529	IP65	IP65/67	
WEIGHT	single solenoid	1.6 kg	3.5 lbs	
WE10111	double solenoid	2 kg	4.4 lbs	

RANGE	ambient	-20 to +54 °C	-4 to +130 °F	
TEMPERATURES: FLUID VISCOSITY	fluid	-20 to +82 °C	-4 to +180 °F	
	range	10-400 cSt	60-1900 SUS	
1 LOID VI3CO3111	recommended	25 cSt	120 SUS	
FLUID CONTAMINATION		ISO 4406:1999 class 18/16/13		

HYDRAULIC SYMBOL (TYPICAL)







CODE EXAMPLE:

HDE3 - D26C - D12K7 - NM - 1

HDE3 - Performance Curves

Flow characteristic curves obtained with mineral oil with viscosity of 36 cSt (170 SUS) at 50 $^{\circ}\text{C}$ (122 $^{\circ}\text{F}) and 24V DC$ valve; the Δp values are measured between P and T (full loop) valve ports.

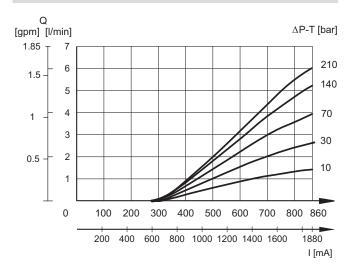


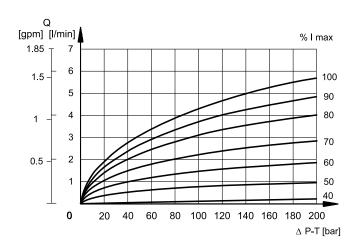


bar / PSI conversion:

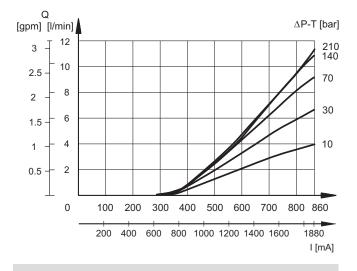
10 bar = 145 PSI 30 bar = 435 PSI 70 bar = 1015 PSI 140 bar = 2030 PSI 210 bar = 3045 PSI

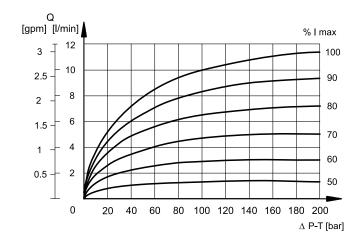
01C / 01A



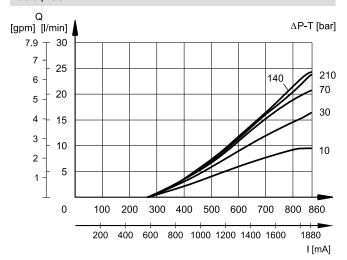


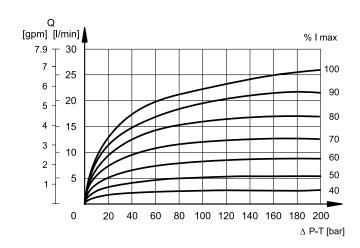
04C / 04A





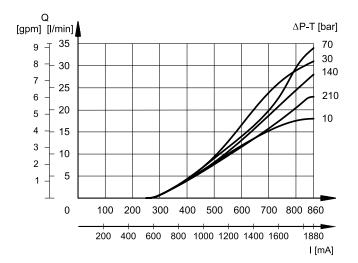
08C / 08A

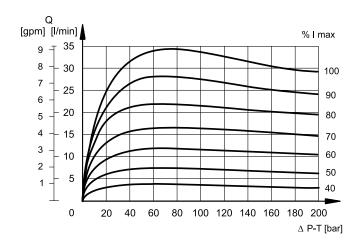




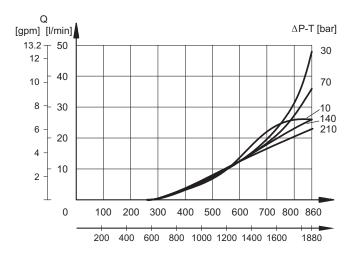


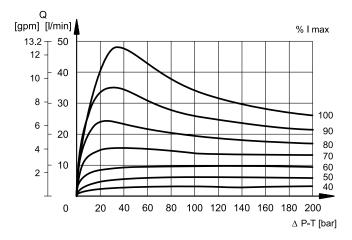
16C / 16A





26C / 26A





PROPORTIONAL DIRECTIONAL VALVE

HDE3 - Electrical Data



The proportional solenoid consists of tube and coil. The coil is mounted on the tube and fastened to it by a ring retainer.

The coils can be indexed to any position allowing for convenient location of the connector.

DUTY CYCLE		100%
ELECTROMAGNETIC COMPATIBILITY (EMC)		according to European directive 2014/30/EU
PROTECTION CLASS FOR	copper wire	class H (180 °C)
INSULATION	coil	class F (155 °C)

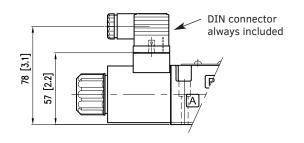
	Nominal voltage	Resistance at 20 °C	Current at 20 °C.	Coil codes for spare parts				
	[V]	[Ω]	[A]	K1	K2	К7	WK1	WK7
D12	12	4.4	1.88	H1903080	H1903100	H1902940	H1903590	H1903580
D24	24	18.6	0.86	H1903081	H1903101	H1902941	H1903591	H1903581



Declared IP degrees are intended according to EMC 2014/30/EU, only for both valve and connectors of an equivalent IP degree, installed properly.

WK1 and WK7 coils reach a better IP degree than standard coils thanks to the zinc-nickel plating and to some constructive measures. The valves with these coils have a salt spray resistance up to 600 hours (test performed according to UNI EN ISO 9227 and assessment test performed according to UNI EN ISO 10289).

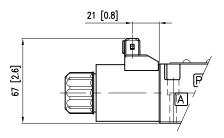
K1



DIN 43650 (EN 175301-803)

IP degree of electrical connection: IP65 IP degree of whole valve: IP 65

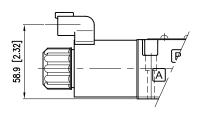
K2



AMP Junior

IP degree of electrical connection: IP65/IP67 IP degree of whole valve: IP 65

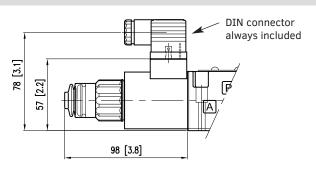
Κ7



DEUTSCH DT04 MALE

IP degree of electrical connection: IP65/IP67 IP degree of whole valve: IP 65

WK1



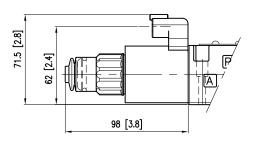
DIN 43650 (EN 175301-803)

Zinc-nickel plated coil.

IP degree of electrical connection: IP66 IP degree of whole valve: IP66

The pin for manual override is boot-protected (code B).

WK7



DEUTSCH DT04 MALE

Zinc-nickel plated coil.

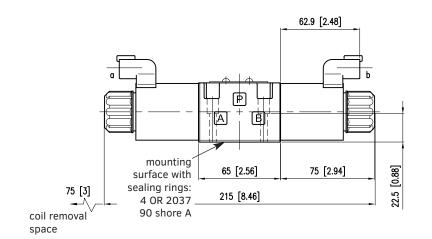
IP degree of electrical connection: IP66/IP68/IP69 -

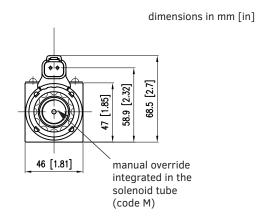
IP degree of whole valve: IP66/IP68/IP69 IP degree according to ISO 20653: IP69K

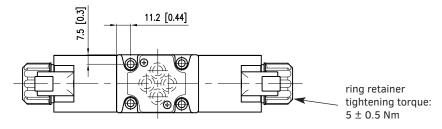
The pin for manual override is boot-protected (code B).



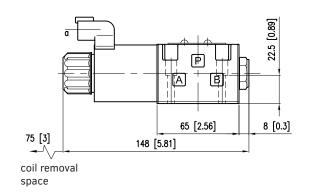
HDE3 DOUBLE SOLENOID (K7 COIL)



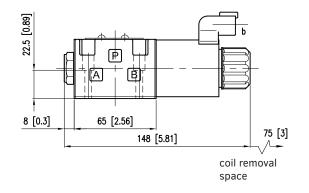




HDE3 SINGLE SOLENOID SIDE A (K7 COIL)



HDE3 SINGLE SOLENOID SIDE B (K7 COIL)



Fastening bolts:

4 SHCS M5x30 - ISO 4762 - torque 5 Nm (A 8.8)

Threads of mounting holes: M5x10

HDE3 - Manual Overrides

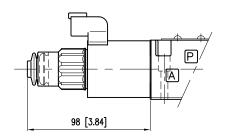
HYDRECO

These valves have solenoids whose pin for manual operation is integrated in the tube (code M). Actuate this override by pushing it with a suitable tool, minding not to damage the sliding surface.

Further manual overrides are available, entering the proper code in the model number.

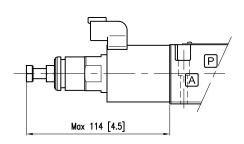
OVERRIDE PINS INTEGRATED THE TUBE, BOOT PROTECTED

Code B



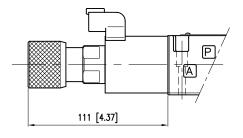
SCREW

Code S



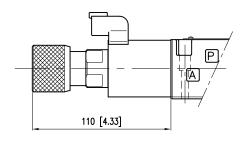
KNOB, TURNING

Code K



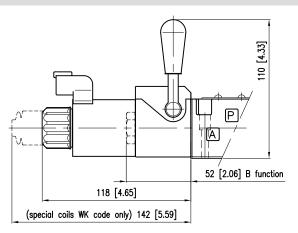
KNOB, TWIST AND LOCK

Code K2



HAND LEVER

Code L



The lever device is always placed on side A. Valves with 'WK' coils are equipped with the boot for solenoid tube protection.

HDE3 - Technical Data



IP DEGREE TIPS

The technical reference standard for IP degree is IEC 60529, which classifies and rates the degree of protection provided by equipments and electrical enclosures against intrusions.

The first digit (6) concerns the protection from solid particles (body parts to dust).

The second digit of the IP rating concerns the liquid ingress protection. It indicates three different types of atmospheric agents from which provide protection:

Values from 1 to 6 \rightarrow water jets.

Values 7 and 8 \rightarrow immersion.

Value 9 \rightarrow high pressure and high temperature water jets.

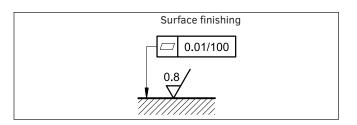
This means that IP66 covers all the lower steps, rating IP68 covers IP67 but not IP66 and lower. Instead, IP69 does not cover any of them. Whether a device meets two types of protection requirements it must be indicated by listing both separated by a slash. (E.g. a marking of an equipment covered both by temporary immersion and water jets is IP66/IP68).

INSTALLATION

These valves can be installed in any position without impairing correct operation.

Ensure that there is no air in the hydraulic circuit.

Valves are fixed by means of screws or tie rods on a flat surface with planarity and roughness equal to or better than those indicated in the relative symbols. If minimum values are not observed, fluid can easily leak between the valve and support surface.





Supported by a worldwide network



CONTACT INFORMATION

EMEA

GERMANY
Hydreco Hydraulics GmbH, Straelen (NRW)
ITALY
Hydreco Hydraulics Italia Srl, Vignola (MO)
NORWAY
Hydreco Hydraulics Norway AS, Nittedal
UK
Hydreco Hydraulics Ltd, Poole, Dorset

+49 283494303-41 +39 059 7700411

+44 (0) 1202 627500

+47 22909410

info-de@hydreco.comsales-it@hydreco.com

 \boxtimes

post-no@hydreco.com info-uk@hydreco.com

AMERICAS

 USA
 Hydreco Inc, Rock Hill (SC)
 ♣ +1 704 295 7575
 ☒
 sales-us@hydreco.com

 LATIN AMERICA
 ♣ +1 704 572 6266
 ☒
 sales-es@hydreco.com

APAC

Hydreco Hydraulics Pty Ltd, Seven Hills (NSW) +61 2 9838 6800 sales-au@hydreco.com **AUSTRALIA** au-smeatongrange@hydreco.com +61 2 4647 6577 **AUSTRALIA** Hydreco Hydraulics Pty Ltd, Smeaton Grange (NSW) +61 8 9377 2211 reception-wa@hydreco.com **AUSTRALIA** Hydreco Hydraulics Pty Ltd, Welshpool (WA) INDIA +91 80 67656300 sales-in@hydreco.com Hydreco Hydraulics India Private Ltd, Bangalore



