


HDL3

DIRECTIONAL SOLENOID VALVE

280 bar 50 l/min



TECHNICAL CATALOGUE



INTRODUCTION

The HDL3 valves are solenoid directional valves, direct operated, with porting pattern compliant to ISO 4401-03 standards.

These valves are supplied with a zinc-nickel plating making them the perfect choice for mobile and environmental applications that require better protection.

Salt spray resistance up to 600 h (test according to UNI EN ISO 9227 and UNI EN ISO 10289 tests and standards).

The valve body is made with high strength iron castings with internal passages designed to minimize pressure drop.

FLUIDS

Use mineral oil-based hydraulic fluids HL or HM type, according to ISO 6743-4. For these fluids, use NBR seals. For fluids HFDR type (phosphate esters) use FPM seals (code V). For the use of other kinds of fluid such as HFA, HFB, HFC, please consult our technical department.

Using fluids at temperatures higher than 80 $^{\circ}$ C (180 $^{\circ}$ F) causes the accelerated degradation of seals as well as the fluid physical and chemical properties.

From a safety standpoint, temperatures above 55 $^{\circ}\text{C}$ (130 $^{\circ}\text{F})$ are not recommended.

OPERATING PARAMETERS

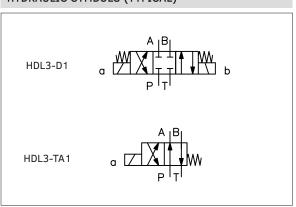
MAXIMUM OPERATING PRESSURE	P - A - B ports	280 bar	4000 psi	
	T port	250 bar	3600 psi	
FLOW RATE		50 l/min	13.2 gpm	
MOUNTING SURFACE		ISO 4401-03-02-0-05 NFPA D03		

STEP	0 → 100%	25 ÷ 75 ms
RESPONSE	100 → 0%	15 ÷ 25 ms

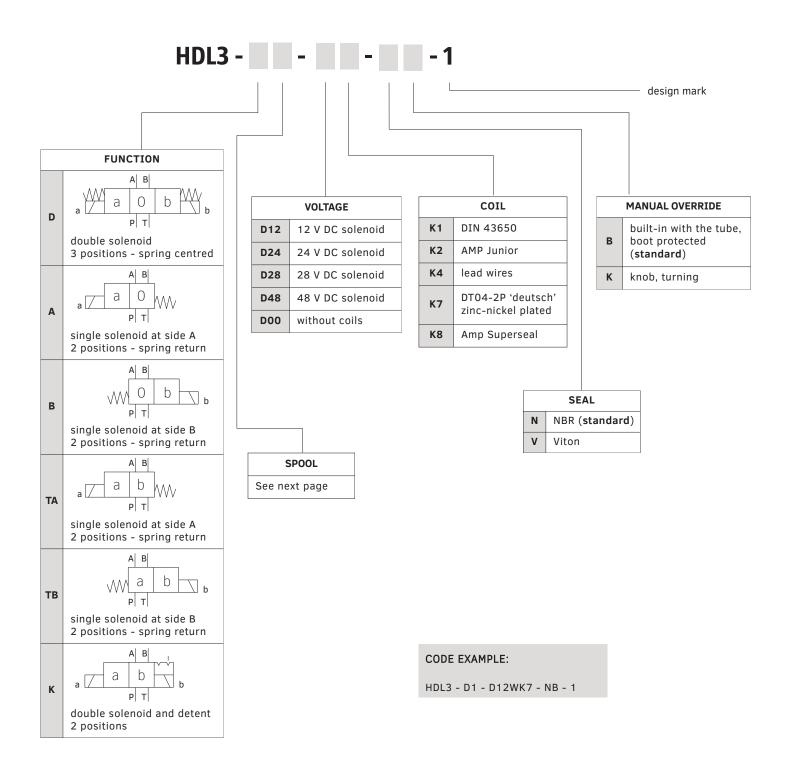
WEIGHT	single solenoid	1.1 kg	2.4 lbs
WEIGHT	double solenoid	1.4 kg	3.1 lbs

RANGE	ambient	-20 to +54 °C	-4 to +130 °F	
TEMPERATURES FLUID VISCOSITY	fluid	-20 to +82 °C	-4 to +180 °F	
	range	10-400 cSt	60-1900 SUS	
FLUID VISCUSITY	recommended	25 cSt	120 SUS	
FLUID CONTAMINATION		ISO 4406:1999 class 20/18/15		

HYDRAULIC SYMBOLS (TYPICAL)









FUNCTION D	FUNCTION A	FUNCTION B
		A B b
1	1	1 WIIIII 2 WIIIII 3 WIIIII 4 WIIX
FUNCTION K	FUNCTION TA	FUNCTION TB
	a A B b W	A B b b
	3	3

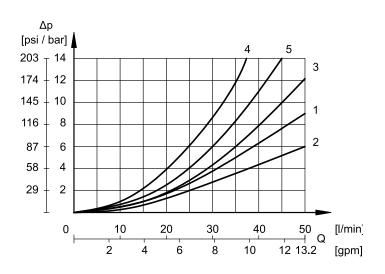


Flow characteristic curves obtained with mineral oil with viscosity of 36 cSt (170 sus) at 50 °C (122 °F) and 24V DC valve; the Δp values are measured between P and T (full loop) valve ports.

A B A E

The operating limits can be considerably reduced if a 4-way valve is used as 3-way valve with port A or B plugged or without flow.

PRESSURE DROPS Ap-Q



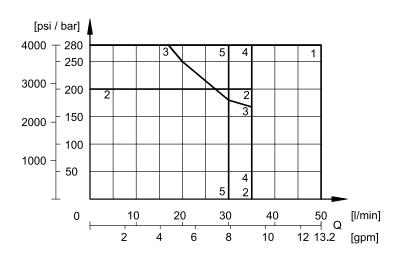
ENERGIZED POSITION

	FLOW DIRECTION			
TYPE	P→A	P→B	A→T	B→T
	CURVES ON GRAPH			
D1, A1, B1	1	1	1	1
D2, A2, B2	1	1	2	2
D3, A3, B3	3	3	2	2
D4, A4, B4	4	4	4	4
TA1, TB1	1	1	1	1
K1	3	3	3	3

DE-ENERGIZED POSITION

	FLOW DIRECTION				
TYPE	P→A	P→B	A→T	В→Т	P→T
	CURVES ON GRAPH				
D2, A2, B2					3
D4, A4, B4					5

PERFORMANCE CURVES - STANDARD OPERATION



TYPE	CURVE
D1, TA1	1
D2	2
D3	3
D4	4
K	5



Solenoids are made up of two parts: tube and coil.

The tube is threaded into the valve body and includes the armature that moves immersed in oil, without wear. The inner part, in contact with the oil in the return line, ensures heat dissipation.

The coil is fastened to the tube by a retainer, and can be indexed 360°, to suit the clearance space.

It is possible to feed D48 coils with alternating current (50 or 60 Hz) using connectors with built-in Graetz bridge rectifier. In this case consider a reduction of the operating limits.

Contact us to order coils as spare parts.

(values ± 10%)

	Nominal voltage [V]	Resistance at 20°C [Ω]	Current consumpt. [A]	Power consumpt [W]
D12	12	5.4	2.2	26.5
D24	24	20.7	1.16	27.8
D28	28	27.5	1.02	28.5
D48	48	82	0.58	28

100%
10,000 cycles/hr
± 10% Vnom
2014/30/EU
2014/35/EU
class H (180 °C)
class H (180 °C)

HDL3 - Electrical Connection and IP Degree

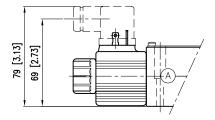


Declared IP degrees are intended according to EMC 2014/30/EU, only for both valve and connectors of an equivalent IP degree, installed properly.

K7 and K8 coils reach a better IP degree than standard coils thanks to some constructive measures. Because of the plastic coil and the zinc-nickel coating on the valve body, these valves have a salt spray resistance up to 600 hours (test performed according to UNI EN ISO 9227 and assessment test performed according to UNI EN ISO 10289).

Mating connectors are not included in solenoid valves delivery. Connectors for K1 coils can be ordered separately.

K1



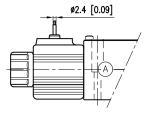
DIN 43650 (EN 175301-803)

Mating connectors type ISO 4400 / DIN 43650 (EN 175301-803).

IP degree of electrical connection: IP66

IP degree of whole valve: IP66

K4



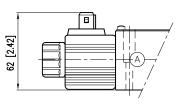
OUTGOING WIRES

Two outgoing wires of 1 metre length.

IP degree of electrical connection: IP65

IP degree of whole valve: IP65

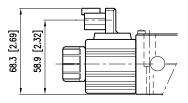
K2



AMP Junior

IP degree of electrical connection: IP65/IP67 IP degree of whole valve: IP65/IP67

Κ7

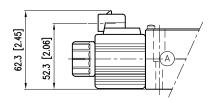


DEUTSCH DT04 MALE

IP degree of electrical connection: IP65/IP68/IP69

IP degree of whole valve: IP65/IP68/IP69 IP degree according to ISO 20653: IP69K

Κ8



AMP SUPERSEAL

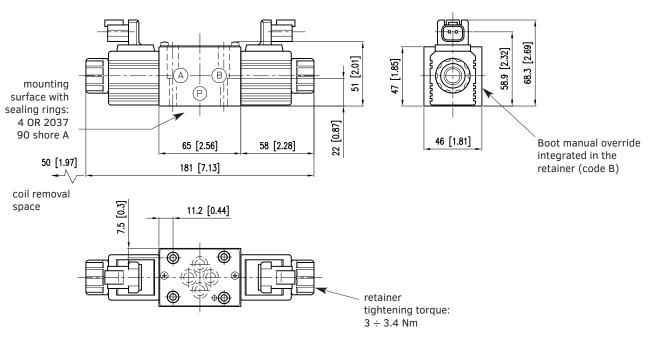
IP degree of electrical connection: IP66/IP68/IP69

IP degree of whole valve: IP66/IP68/IP69 IP degree according to ISO 20653: IP69K

HYDRECO

HDL3 DOUBLE SOLENOID (K7 COIL)

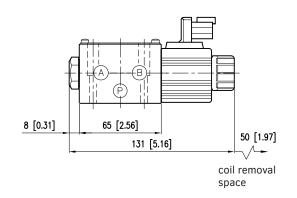
dimensions in mm [in]



HDL3 SINGLE SOLENOID SIDE A (K7 COIL)

50 [1.97] 131 [5.16] 8 [0.31] coil removal space

HDL3 SINGLE SOLENOID SIDE B (K7 COIL)



Fastening bolts:

4 SHCS M5x30 - ISO 4762 - torque 5 Nm (A 8.8)

Threads of mounting holes: M5x10 $\,$

HDL3 - Manual Override

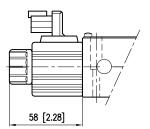
HYDRECO

The standard valve has override pins integrated in the tube and protected by the boot-retainer.

Actuate this override by pushing it with a suitable tool, or by hand, minding not to damage the rubber surface.

BOOT-PROTECTED

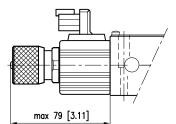
Code B



Turning knob override is also available, entering the proper code in the model number.

KNOB, TURNING

Code K



IP DEGREE TIPS

The technical reference standard for IP degree is IEC 60529, which classifies and rates the degree of protection provided by equipments and electrical enclosures against intrusions.

The first digit (6) concerns the protection from solid particles (body parts to dust).

The second digit of the IP rating concerns the liquid ingress protection. It indicates three different types of atmospheric agents from which protection is provided:

Values from 1 to 6 \rightarrow water jets.

Values 7 and 8 \rightarrow immersion.

Value 9 \rightarrow high pressure and high temperature water jets.

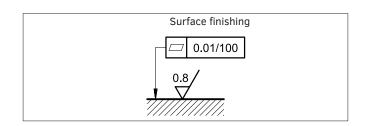
This means that IP66 covers all the lower steps, rating IP68 covers IP67 but not IP66 and lower. Instead, IP69 does not cover any of them. Whether a device meets two types of protection requirements it must be indicated by listing both separated by a slash. (E.g. a marking of an equipment covered both by temporary immersion and water jets is IP66/IP68).

INSTALLATION

These valves can be installed in any position without impairing correct operation.

Ensure that there is no air in the hydraulic circuit.

Valves are fixed by means of screws or tie rods on a flat surface with planarity and roughness equal to or better than those indicated in the relative symbols. If minimum values are not observed, fluid can easily leak between the valve and support surface.





Supported by a worldwide network



CONTACT INFORMATION

	R A		Λ.
-	IVI	ь.	Δ

GERMANY Hydreco Hydraulics GmbH, Straelen (NRW) **ITALY** Hydreco Hydraulics Italia Srl, Vignola (MO) **ITALY** Hydreco Hydraulics Italia Srl, Parma (PR) **ITALY** Hydreco Srl, San Cesario S/P (MO) **NORWAY** Hydreco Hydraulics Norway AS, Nittedal UK Hydreco Hydraulics Ltd, Poole, Dorset

+49 283494303-41 +39 059 7700411 +39 0521 1830520

+39 059 330091

+47 22909410

info-de@hydreco.com sales-it@hydreco.com sales-it@hydreco.com

cylinders@hydreco.com post-no@hydreco.com

info-uk@hydreco.com

AMERICAS

NORTH/LATIN Hydreco Inc/Continental Hydraulics Inc, Shakopee (MN)



+1 952 895 6400

+44 (0) 1202 627500

sales@conthyd.com

APAC

AUSTRALIA AUSTRALIA INDIA

Hydreco Hydraulics Pty Ltd, Seven Hills (NSW) Hydreco Hydraulics Pty Ltd, Welshpool (WA) Hydreco Hydraulics India Private Ltd, Bangalore

+61 2 9838 6800 +61 8 9377 2211

+91 80 67656300

sales-au@hydreco.com reception-wa@hydreco.com

sales-in@hydreco.com



