Technical Data Sheet



87 SERIES HYDRAULIC HOIST VALVE

Air Controlled Three Position Hydraulic Spool Valve With Optional Dampening

The 87 Series valve is a bracket mounted, pressure balanced single spool valve for control on hoist tipping applications.

Used in conjunction with a proportional air control (e.g. CK90A) the valve controls the rate of lowering. When using electropneumatic control use the two speed lower option to achieve slow lower.

Suits:

Truck hoist applications
Truck and trailer applications

Product Features

- Hard Chrome Metering Spools
 - Combine with the load hold check valve to provide load independent, proportional control.
- Superfine Spool and Housing Tolerances

Providing minimum loss of pressure through the valve to give higher flow rates.

- Two Speed Lower Option
 - Allows for a slow lower function when using electropneumatic controls.
- Fully Adjustable Relief Pressure Settings

Simple adjustment procedure to set relief pressures between 70 Bar and 210 Bar (1000—3000 psi).

POWAUTO

DAVID BROWN
HYDRAULICS



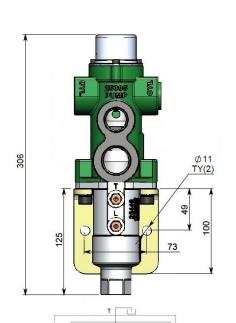




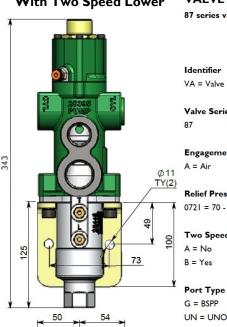
www.hydreco.com

Technical Data Sheet

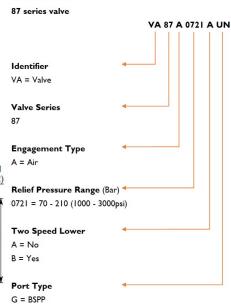
Without Two Speed Lower







VALVE DESIGNATION CODES



Technical Specifications			
		BSPP	UNO
Port Size	Pump	G3/4"	1 1/16" - 12
	Cylinder	G3/4"	1 1/16" - 12
	Tank	GI"	1 5/16" - 12
Flow		The pressure differential in the raise position is 780 kPa	
		(113 psi) at 150 L/min (40US gpm) flow rate.	
		The pressure differential in the lower or dump position is	
		480 kPa (70 psi) at 225 L/min (60US gpm) flow rate.	
Pressure		Maximum working pressure is 210 Bar (3000 psi).	
		Relief valve is adjustable down to 70 Bar (1000 psi).	
Approximate Bare Mass		5.1 kg / 11.2 lb	
Seal Kit		SK 109	SK109A (2 speed lower)

Note: Hydreco recommends the use of filtration in all hydraulic circuits to a maximum of 25µ

Doc: VA87-02/22

POWAUTO







www.hydreco.com